DairyWater Water consumption and direct energy use in the Irish dairy processing industry

William Finnegan^{1,2}, Jamie Goggins^{1,2}, Eoghan Clifford^{1,2}, Kelly Fitzhenry¹, Xinmin Zhan^{1,2}

¹College of Engineering and Informatics, NUI Galway

²Ryan Institute for Environmental, Marine and Energy Research, NUI Galway



















- ➤ Irish dairy industry
- ➤ Dairy Water project
- Environmental sustainability KPIs
- ➤ Discussion and conclusions





- ➤ Irish dairy industry
- ➤ Dairy Water project
- Environmental sustainability KPIs
- ➤ Discussion and conclusions



Irish dairy industry

- Raw milk production in Ireland: 5.4 billion litres from 17,000 dairy farmers¹
- > There are 6 main dairy processors
- ➤ European milk quotas were abolished (Mar '15)
 - ➤ Resulting in a potential increase of 50% in domestic raw milk production
 - ➤ Increase in water usage: from 13.5 billion litres to ???
 - > Many plants at water emissions limit
 - ➤ New technologies sought to maintain profits and adhere to regulations











- ➤ Irish dairy industry
- ➤ Dairy Water project
- Environmental sustainability KPIs
- ► Discussion and conclusions



DairyWater project

- ➤ Aim: Develop sustainability and resource efficiency for the Irish dairy processing industry
 - ➤ Presentation at WWCXV on Wednesday (10.30)
- ➤ €1 million project funded by the Department of Agriculture, Food and the Marine (DAFM)
- Comprises 5 research institutions: NUI Galway; Trinity College Dublin; University College Cork; Athlone IT; Teagasc
- ➤ Includes a project advisory board which include representatives from EI, EPA, Teagasc and industry stakeholders





















DairyWater project



Secondary treatment of wastewater using IASBR technology



Tertiary disinfection systems for water reuse and rainwater harvesting







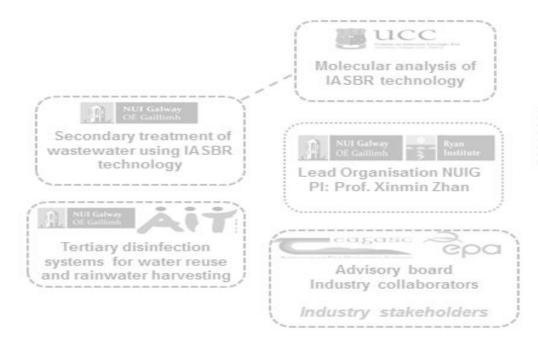




Environmental assessment of Irish dairy processing industry



DairyWater project







Environmental assessment of Irish dairy processing industry



- ➤ Irish dairy industry
- ➤ Dairy Water project
- Environmental sustainability KPIs

IWRA: World Water Congress XV

► Discussion and conclusions



Environmental sustainability assessment

➤ In this project, two methods for assessing the environmental sustainability of the Irish dairy processing industry are used:

Environmental life cycle Environmental key performance assessment indicators (KPIs)





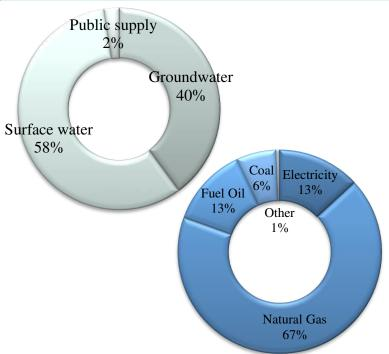
Environmental sustainability KPIs

- Water consumption
- Energy usage
- Greenhouse gas emissions
 - Packaging used
 - ➤ Solid waste/bi-products produced Finnegan et al (2015)²
 - > Wastewater produced
 - > Chemicals usage

Direct water consumption within dairy processing plants Direct electrical and thermal usage within dairy processing lants

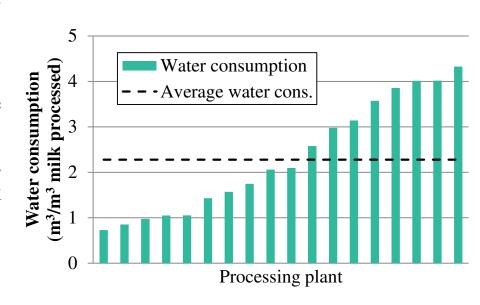
Environmental sustainability KPIs

- Data from 18 dairy processing plants (12 companies) for 2013 is used
- Accounts for over 95% of the milk processed in 2013 (5830.7 million litres of raw milk)
- The total water consumption, for the plants surveyed, was approximately 13 billion litres
- The total direct energy usage, for the plants surveyed, was approximately 2.7 TWh
 - > Electrical energy: 0.6 TWh
 - ➤ Thermal energy: 2.1 TWh



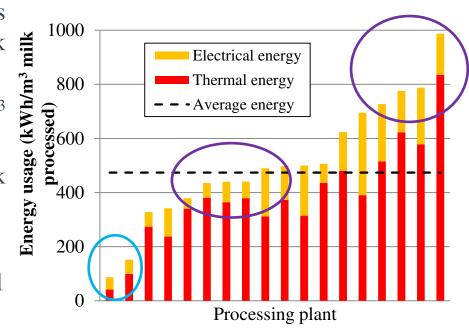
Direct water consumption

- ➤ The majority of water used within dairy processing plants is for cleaning
 - ➤ Clean-in-place (CIP) systems
- Some processes (cheese-making) require large quantities of water
- Water consumption in 2013 was approximately 2.28 m³ per m³ milk processed
 - ➤ Ranges from 0.73 to 4.33
- ➤ In Australia, water consumption in 2011 was 1.75 m³ per m³ milk processed³



Direct energy usage

- Direct energy usage in 2013 was approximately 474 kWh per m³ milk processed
 - ➤ Electrical energy: 114 kWh per m³ milk processed
 - ➤ Thermal energy: 360 kWh per m³ milk processed
 - > Ranges from 80 to 1140
- ➤ In Australia, direct energy usage in 2011 was 392 kWh per m³ milk processed³





- ➤ Irish dairy industry
- ➤ Dairy Water project
- Environmental sustainability KPIs
- ➤ Discussion and conclusions

Discussion and conclusions

- Water reduction measures are required and there is plenty of scope to do so
 - > The reuse of condensate within dairy powder plants is necessary
- > Streamlining production within plants to one or two products, where possible, may reduce energy consumption and, thus, increase profitability
- ➤ Complete the study for the other KPIs
 - > Disseminate the results to each plant individually
- ➤ Use the results of the study to indicate processing plants which are performing well and use their feedback to establish 'best practise' guidelines for the industry
- Revisit the study with 2015 data to investigate the affect of the quota abolition on the performance and environmental sustainability





DairyWater Questions???

Dr. William Finnegan

Email: william.finnegan@nuigalway.ie

website: www.dairywater.ie













