


Sustainable Water & Agriculture Management

XVth World Water Congress

International Water Resource Association (IWRA) May 26th 2015 Pictet Asset Management

"Water is a very good servant, but it is a cruel master".

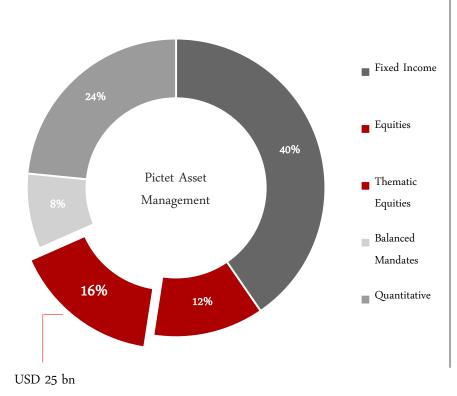
William Bullein (famed 16th century English physician)

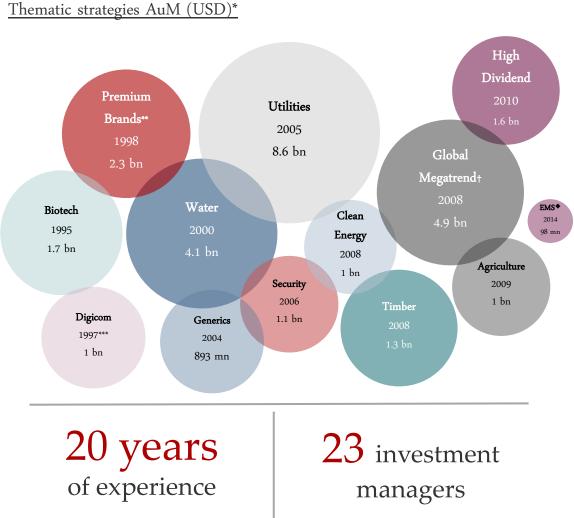


Philippe Rohner, CChem., PhD., MBA Senior Investment Manager

Thematic strategies within Pictet Asset Management

Founded in Geneva in 1805 the Pictet Group has over USD 438 bn in assets under management & custody



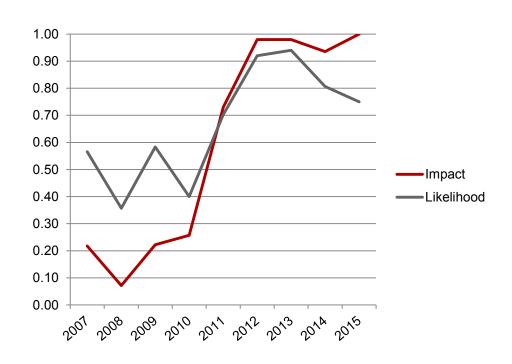


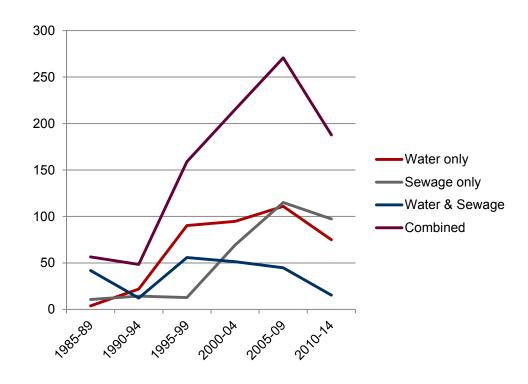
Source: Pictet Asset Management, as at 31 December 2014, * funds and mandates as at 31.03.2015, **repositioned in 2005, **repositioned in 2007, †Double counting, * Environmental Megatrend Selection incepted in 2010 and repositioned in 2014

Water – when perception meets reality

«Water» as a risk factor and sustainable development, 2007-15

Million people served by PSP contracts, 1985-2015



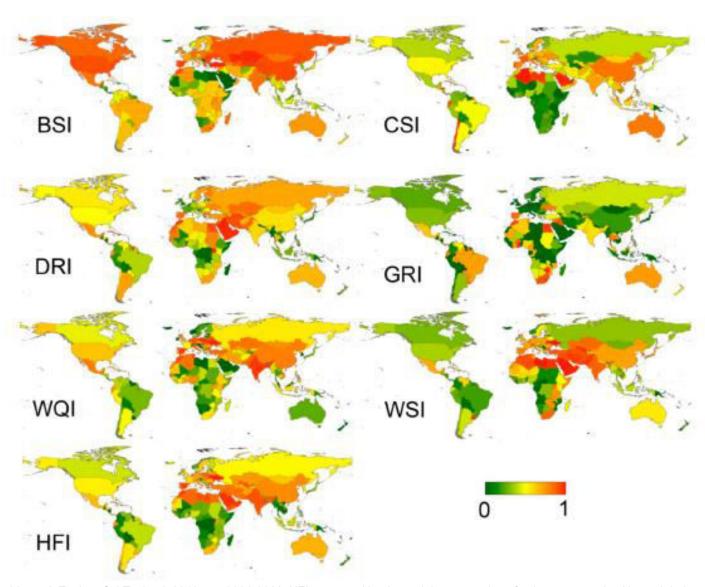


Source: WEF Global Risks Reports, Envisager (2015)

Source: Envisager Limited, 2015

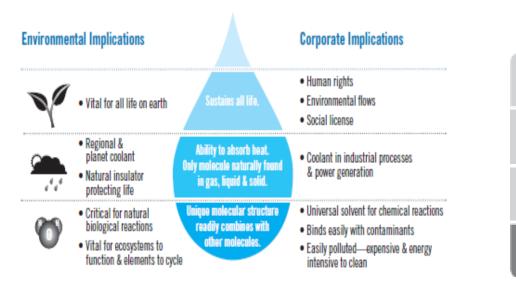
Water – the resource managment challenge

- > BSI Biodiversity stress index
- CSI commodities stress index
- > DRI disturbance regulation index
- GRI greenhouse gas release index
- > WQI water quality index
- WSI water availability stress index
- HFI overall index of global
 human freshwater impact



Source: Dodds et al. Environ.Sci.Technol. 2013, 47, 9061-9068; HFI computed by determining proportion of value compromised in each index and summing within each country after scaling by the proportion of the total value made up by each individual ecosystem service catergory.

Ceres's investor handbook for water risk integration




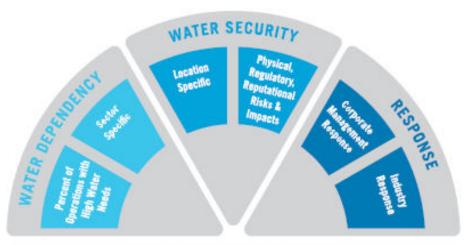
Management Mana Strategic Positioning Stra Posit Financial & Operational Final Oper Macroeconomic & Political Background Matural

Traditional Fundamental Analysis

Management Governance Strategic Positioning Environment & Social Factors Operational Macroeconomic & Political, Natural Capital & Climate Background

More Comprehensive Analysis

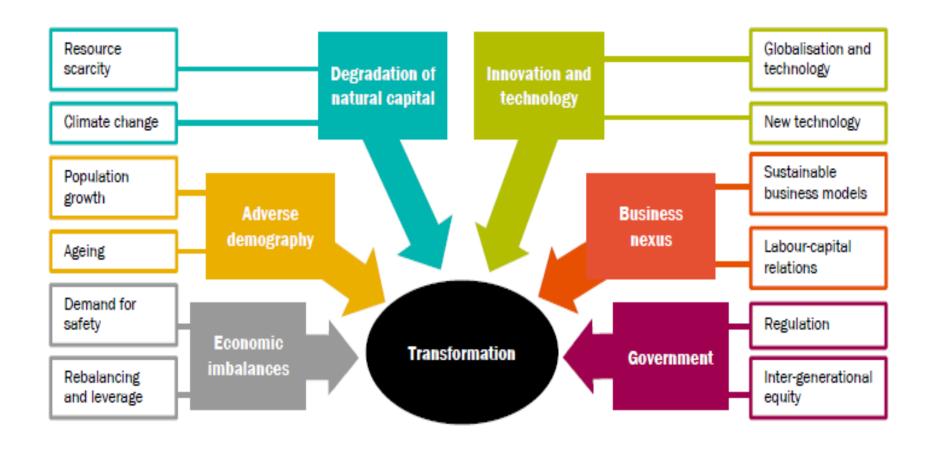




Corporate Water Risk Dashboard

Source: Ceres Report, 2015

Towers Watson's long-term themes & thematic framework



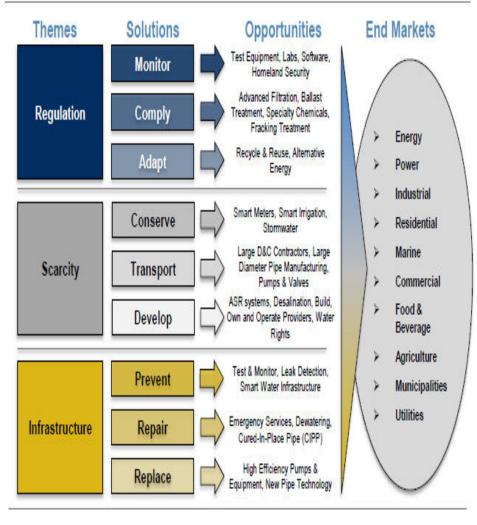
Source: Towers & Watson, 2015

Raymond James's segmentation

KEY WATER INDUSTRY THEMES

	Regulation	Scarcity	Infrastructure
Catalysts	+ Hydraulic fracking growth + Storm water + Ballast water + Oceanic dead zones	+ Population growth + Industrialization + Urbanization + Climate change	+ Aging systems + Economic development + Population shift/growth + Capital gap
Solutions	✓ Monitor✓ Comply✓ Adapt	✓ Conserve ✓ Transport ✓ Develop	✓ Prevent ✓ Repair ✓ Replace
Constraints	 Money to comply Unknown laws Difficult to enforce State vs Federal regulations 	Water rightsAligning incentivesLocal bureaucracyPhysics	Regulated revenue model Consumer perception Length of payback Political priorities

LARGE OPPORTUNITIES AND END MARKETS



Source: Raymond James, June 2014

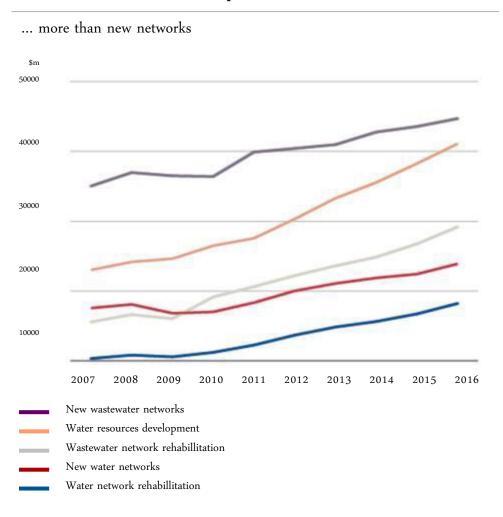
Frost & Sullivan's analysis

	Major trend	2010	2015	2020
1	Drinking water & sanitation needs	Driven by new build in Asia Pacific, Middle East, North Africa and Latin America	China, Latin America nears completion of basic sanitation infrastructure	India drives the global momentum of meeting millennium linked drinking and sanitation needs in developing countries
2	Water reuse & recycling	Water stress driving water reuse in Middle East, Australia and US	Spain water reuse & China & India boost recycling catalyses momentum growth	Industrial sector, esp Power closing in municipal sector for water reuse
3	Biogas from wastewater	Carbon footprint drives energy recovery particularly in industrial	Bio-solids concerns in municipal sector catalyse growth in Europe & US	Sludge generation in developing countries triggers biogas market
4	Bio-solids management	Bio-solids steeps up concern Incinerators gain in in EU popularity in Central Europe	Sludge dewatering continues to be the choice for developing countries	Asia Pacific emerges as the strongest market opportunity for bio-solids
5	Resource & nutrient reovery	Closed loop systems gain popularity particularly in sectors such as PV	Produced water sector for oil & gas establishes presences	Mines and minerals cement market opportunity for sustainable business models for recovery
5	Public health & water security	Concerns on chlorine by-products benefits non-chlorine disinfectants such as UV	UV joined by Ozone, advanced oxidation as well as chlorine alternatives	Complex contaminants such as endocrine disruptors
7	Smart water grids	Leakage prevention and identification gains prominence with utilities	Smart meters and monitors deployed to secure better integration of performance	Smart water grids move East
}	Water trading	Water stress drives water trading market in Australia and North America	Municipalities establish commercial links of selling treated wastewater to industry	Marketplace established for water trading between municipalities and commerce
)	Decentralized integrated sys	Decentralised systems' market heats up in Southern, Central & Eastern Europe	Rainwater harvesting systems emerges strong market in Asia Pacific	Utilities begin to opt decentralised units in mega cities
10	Storm water management	Europe & North America evaluate best options to tackle extreme weather events related flooding	Utilities opt for streamlining collection and storage/treatment/reuse/disposal; of storm water	Storm water management emerges as integral part of water resource management plans

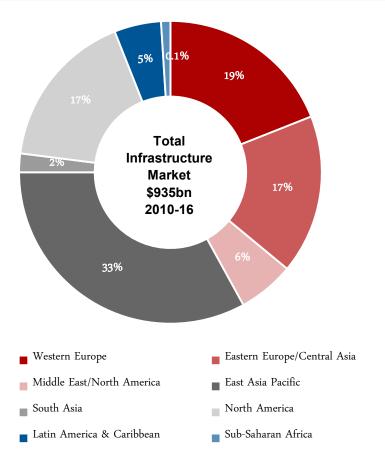
Source : Frost&Sullivan, World''s Top Global MegaTrends To 2020 and Implications to Business, Society and Cultures – 10/2010

Trends creating opportunities for private sector...

Rehabilitation and new resources development...



Breakdown of infrastructure market by region



Source: Global Water Intelligence - Water Technology markets 2010

Megatrends

- Megatrends are large, social, economic, political, environmental or technological changes.
- They impact business, economy, society, cultures and personal lives.
- They represent seismic shifts, providing long term investment opportunities

Time Horizon

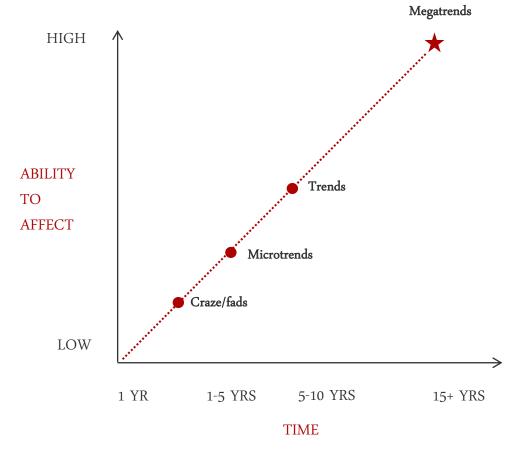
Broad
in scope

characteristics

Effect is

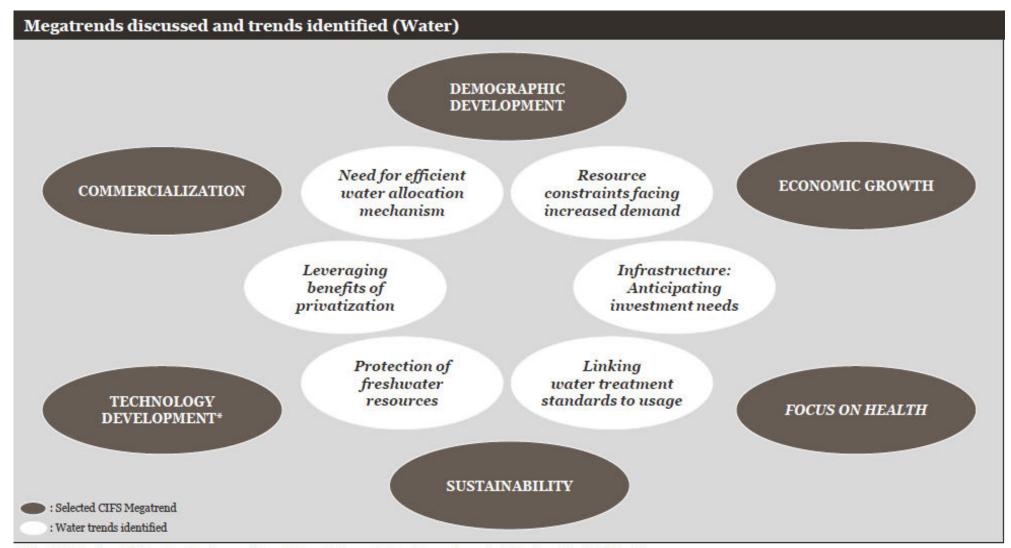
LARGE

Forces with the ability to impact society, the economy and our lives...



Source: Copenhagen Institute for Futures Studies

A freshwater stewardship framework



^{*} The CIFS Megatrend "Technology Development" was at the workshop, and after, discussed as potentially relevant for the Water theme

Summary

Why we work with Megatrends

- Provides a secular framework to monitor our investment themes which is decoupled from shorter-term (cyclical) and other market factors.
- The "top down" secular growth view provides a contextual framework for our "bottom-up" fundamental investment approach.

Key outcomes

- Addressing water issues in a sustainable way requires a deeper understanding of both its Environmental, Social and Economic dimension and their inter-dependence.
- Concepts that aimed at increasing awareness are not necessarily suited for designing the intended optimum resource allocation outcome.
- Constructing sustainable freshwater allocation mechanisms increasingly needs to consider not only quantity, but also incorporate the required quality dimension.

Biography



Philippe Rohner
Senior Investment Manager
Sector & Theme Funds team

Philippe Rohner joined Pictet Asset Management in 2002 and he is a Senior Investment Manager. Philippe is co-manager of Pictet's Water funds. Previously he was at Pictet, as an Equity Analyst in the Institutional Brokerage Services (now Helvea SA) starting in 1998.

He began his career as a Chemical Engineer at Texaco's Port Arthur Research Labs (Air & Water Conservation Dept). Then he joined Ciba-Geigy where he held managerial positions in R&D and Manufacturing both in Switzerland and the UK. As Investor Relations Manager, he was part of the task force in the successful spin-off of Ciba Specialty Chemicals as part of the Ciba-Geigy and Sandoz merger.

Philippe holds a Ph.D from the Swiss Federal Institute of Technology (ETH), an MBA Degree from the University of Strathclyde and completed post graduate courses in Environmental Engineering at the University of Texas.

For more information, please contact

Pictet Asset Management

www.pictet.com www.pictetfunds.com

This marketing material is issued by Pictet Funds (Europe) S.A. It is neither directed to, nor intended for distribution or use by, any person or entity who is a citizen or resident of, or domiciled or located in, any locality, state, country or jurisdiction where such distribution, publication, availability or use would be contrary to law or regulation. Only the latest version of the fund's prospectus, regulations, annual and semi-annual reports may be relied upon as the basis for investment decisions. These documents are available on www.pictetfunds.com or at Pictet Funds (Europe) S.A., 15, avenue J. F. Kennedy L-1855 Luxembourg.

The information and data presented in this document are not to be considered as an offer or solicitation to buy, sell or subscribe to any securities or financial instruments.

Information, opinions and estimates contained in this document reflect a judgment at the original date of publication and are subject to change without notice. Pictet Funds (Europe) S.A. has not taken any steps to ensure that the securities referred to in this document are suitable for any particular investor and this document is not to be relied upon in substitution for the exercise of independent judgment. Tax treatment depends on the individual circumstances of each investor and may be subject to change in the future. Before making any investment decision, investors are recommended to ascertain if this investment is suitable for them in light of their financial knowledge and experience, investment goals and financial situation, or to obtain specific advice from an industry professional.

The value and income of any of the securities or financial instruments mentioned in this document may fall as well as rise and, as a consequence, investors may receive back less than originally invested. Risk factors are listed in the fund's prospectus and are not intended to be reproduced in full in this document.

Past performance is not a guarantee or a reliable indicator of future performance. Performance data does not include the commissions and fees charged at the time of subscribing for or redeeming shares. This marketing material is not intended to be a substitute for the fund's full documentation or any information which investors should obtain from their financial intermediaries acting in relation to their investment in the fund or funds mentioned in this document.